CGA5L1X7R1E106K160AC



TDK item description CGA5L1X7R1E106KT****

Applications	Automotive Grade	
Feature	General General (Up to 50V) AEC-Q200 AEC-Q200	
Series	CGA5(3216) [EIA 1206]	
Status	Production	Dimension

Size			
Length(L)	3.20mm +0.30,-0.10mm		
Width(W)	1.60mm +0.30,-0.10mm		
Thickness(T)	1.60mm +0.30,-0.10mm		
Terminal Width(B)	0.20mm Min.		
Terminal Spacing(G)	1.00mm Min.		
Recommended Land Pattern (PA)	2.10mm to 2.50mm(Flow Soldering)		
	2.00mm to 2.40mm(Reflow Soldering)		
Recommended Land Pattern (PB)	1.10mm to 1.30mm(Flow Soldering)		
	1.00mm to 1.20mm(Reflow Soldering)		
Recommended Land Pattern (PC)	1.00mm to 1.30mm(Flow Soldering)		
	1.10mm to 1.60mm(Reflow Soldering)		

Electrical Characteristics		
Capacitance	10µF ±10%	
Rated Voltage	25VDC	
Temperature Characteristic	X7R(±15%)	
Dissipation Factor (Max.)	7.5%	
Insulation Resistance (Min.)	50ΜΩ	

Other		
Coldering Mathed	Wave (Flow)	
Soldering Method	Reflow	
AEC-Q200	Yes	
Packing	Blister (Plastic)Taping [180mm Reel]	
Package Quantity	2000pcs	

! Images are for reference only and show exemplary products.

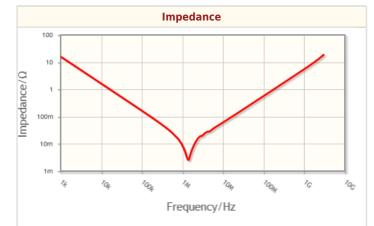
! This PDF document was created based on the data listed on the TDK Corporation website.

! All specifications are subject to change without notice.

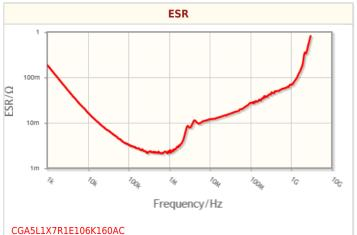
CGA5L1X7R1E106K160AC



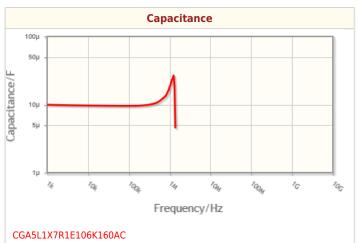


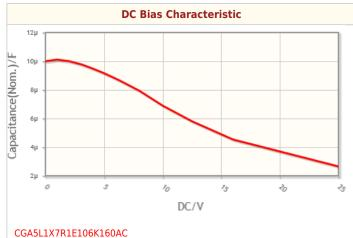


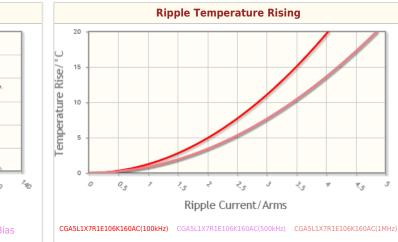
Characteristic Graphs(This is reference data, and does not guarantee the products characteristics.)

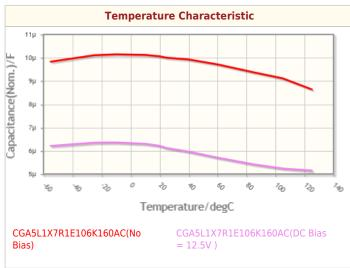


CGA5L1X7R1E106K160AC









! Images are for reference only and show exemplary products.

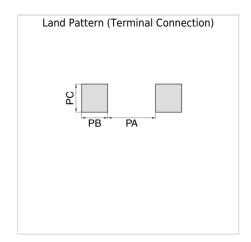
! This PDF document was created based on the data listed on the TDK Corporation website.

! All specifications are subject to change without notice.

Copyright(c) TDK Corporation. All rights reserved.



Associated Images



! Images are for reference only and show exemplary products. ! This PDF document was created based on the data listed on the TDK Corporation website.

! All specifications are subject to change without notice.